

# **Poised for Discovery**

CORPORATE PRESENTATION 121 Conference – New York October 7 & 8, 2022

TSX.V : CCCM

C3METALS.COM

#### FORWARD-LOOKING STATEMENT



- Forward-Looking Statement This presentation contains certain statements that may constitute forward-looking information under applicable securities laws. All statements, other than those of historical fact, which address activities, events, outcomes, results, developments, performance or achievements that C3 Metals anticipates or expects may or will occur in the future (in whole or in part) should be considered forward-looking information. In some cases, forward-looking information is identified by the use of terms and phrases such as "anticipate", "believe", "could", "estimate", "expect", "intend", "may", "plan", "predict", "project", "will", "would", and similar terms and phrases, including references to assumptions. Such information may involve, but is not limited to, comments with respect to strategies, expectations, planned operations or future actions. These forward-looking statements are based on currently available competitive, financial and economic data and operating plans as of the date of this presentation but are subject to known and unknown risks, uncertainties and other factors that may cause actual results, performance or achievements or industry results to be materially different from those expressed or implied by such forward-looking information. Such factors are based on information currently available to C3 Metals, including information obtained from third-party analysts and other third-party sources, and are based on management's current expectations regarding future growth, results of operations, future capital (including the amount, nature and sources of funding thereof) and expenditures. The forward-looking information contained in this presentation is expressly qualified by this cautionary statement
- A number of risks, uncertainties and other factors could cause actual results to differ materially from the results discussed in the forward-looking information, including, but not limited to, the following: risks associated with reliance on key personnel; financial health of C3 Metals' and its related cash flows; general industry and market conditions and growth rates; failure to realize anticipated benefits of acquisitions and monetization opportunities; legislative and regulatory developments; reliance on major customers; general economic conditions and levels of economic activity including interest rate and currency exchange rate fluctuation; current global financial conditions; failure to realize on growth initiatives; financing risks; degree of competition in the industry; risks associated with the development of projects; changes in employee relations; control of costs and expenses including inability to repay maturing debt and to fund capital expenditures and future acquisitions and dependence on information systems and technology; retaining main customers risk.
- Forward-looking information reflects C3 Metals' current beliefs and is based on information currently available to C3 Metals and on assumptions it believes to be reasonable. In some instances, material factors or assumptions are discussed in this presentation in connection with statements containing forward-looking information. Such material factors and assumptions include, but are not limited to: the Company's ability to execute on its business plan; the continued success of business development activities; new assets or projects will continue to be added to the Company's portfolio. The forward-looking information is made as of the date of this presentation and C3 Metals assumes no obligation to update or revise such information to reflect new events or circumstances, except as may be required by applicable law. Because of the risks, uncertainties and assumptions contained herein, prospective investors should not read forward-looking information as guarantees of future performance or results and should not place undue reliance on forward-looking information. Nothing in this presentation is, or should be relied upon as, a promise or representation as to the future.
- There is no warranty or guarantee given by any person as to any forecast or financial outlook contained herein. In addition, such forecasts and financial outlooks reflect various assumptions by C3 Metals. Although C3 Metals believes these assumptions to be reasonable, C3 Metals can give no assurance that such assumptions will prove to be correct and readers are cautioned that such assumptions may prove to be incorrect. The actual results achieved will vary from the forecast or financial outlook results and the variations may be material. There is no guarantee that any forecasts or financial outlooks will be achieved in whole or in part. To the extent nany forward-looking statements contain forecasts or financial outlooks, such information is being provided solely to enable a reader to assess C3 Metals' financial condition and its operational history and experience in the resource exploration industry. Readers are cautioned that this information may be not appropriate for any other purpose, including investment decisions.
- Industry and other statistical data presented in this presentation, except where otherwise noted, have been compiled from sources and participants which, although not
  independently verified by C3 Metals, are considered by C3 Metals to be reliable sources of information. References in this presentation to research reports or to articles and
  publications should be not construed as depicting the complete findings of the entire referenced report or article.
- Data for the Jasperoide Project was retrieved from Hochschild Mining's database and internal reports. Hochschild was operator on the Jasperoide project from 2011 to 2012 and completed 2 drill Programs. C3 Metals had access to the entire drill database and was confident that the reporting of the information was to industry standard practice. The Company has not completed sufficient work to verify all the historic information on the Jasperoide Project.
- The Qualified Person responsible for the technical information in this presentation is Stephen Hughes P. Geo., C3 Metals' Vice President Exploration, who has approved the technical information included herein. Any reference to historical estimates and resources should not be relied upon. These are not current and a Q.P. has not done sufficient work to classify these historical estimate and C3 Metals Inc. is not treating the historical estimate as a current resource estimate.



# C3 Metals C3 Metals The Right People

# The Right Properties

# Poised for Discovery



# **BOARD & SENIOR MANAGEMENT**

Serial Resource Industry Value Creators



#### **DAN SYMONS** President & CEO. Director

• +15 years of mining industry experience in business development, corporate development and investor relations

• Argonaut Gold, Romarco Minerals and Renmark Financial



#### TONY MANINI BSc (Hons), FAusIMM, FSEG Chairman

- +30 years in exploration, mine development, mine operations, corporate and capital markets
- Rio Tinto, Oxiana, Co-founder EMR Capital



#### ZIMI MEKA B.Eng (Mech) Hons, FAusIMM, **MAICD, FIEAust** Independent Director

- +25 years experience in the design, construction and operation of processing and infrastructure globally
- Founder, MD and CEO of Ausenco



#### YALE SIMPSON BApSc **Independent Director**

- +30 years experience
- Co-chairman Extorre Gold Mines Ltd bought by Yamana Gold
- Co-Chairman of Exeter Resources bought by Goldcorp/Barrick



#### FERNANDO PICKMANN LLM Independent Director

- · Lawyer and partner in Dentons' Lima Peru office. Consultant to Peru Government and legal advisor to resource companies
- President, COO and Director of Regulus Resources



#### **KIMBERLY ANN ARNTSON** Independent Director

- Founder, CEO and Director of LARG, Corporate development and finance specialist
- Prodigy Gold, M&A \$340M bought by Argonaut Gold



#### STEPHEN HUGHES BSc (Hons), APGNS, PGO (P.Geo) **Vice President Exploration, Director**

- +25 years technical and management experience in exploration, development and mine geology
- 12 years Freeport McMoRan Copper & Gold

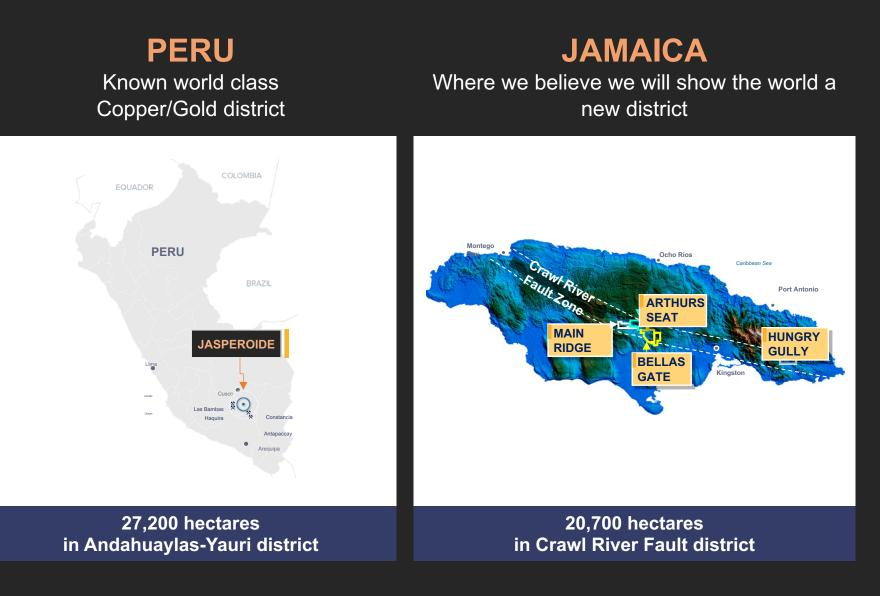


#### Precious Metals Summit Beaver Creek | September 13 – 16 2022



### **EXPLORING TWO MEANINGFUL DISTRICTS**





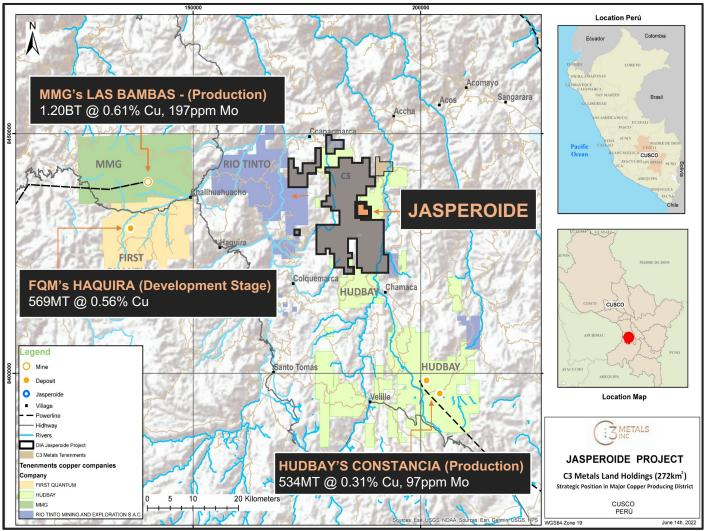
TSX.V: CCCM | C3METALS.COM

Precious Metals Summit Beaver Creek | September 13 – 16 2022 5

# JASPEROIDE PROJECT IN ELEPHANT COUNTRY



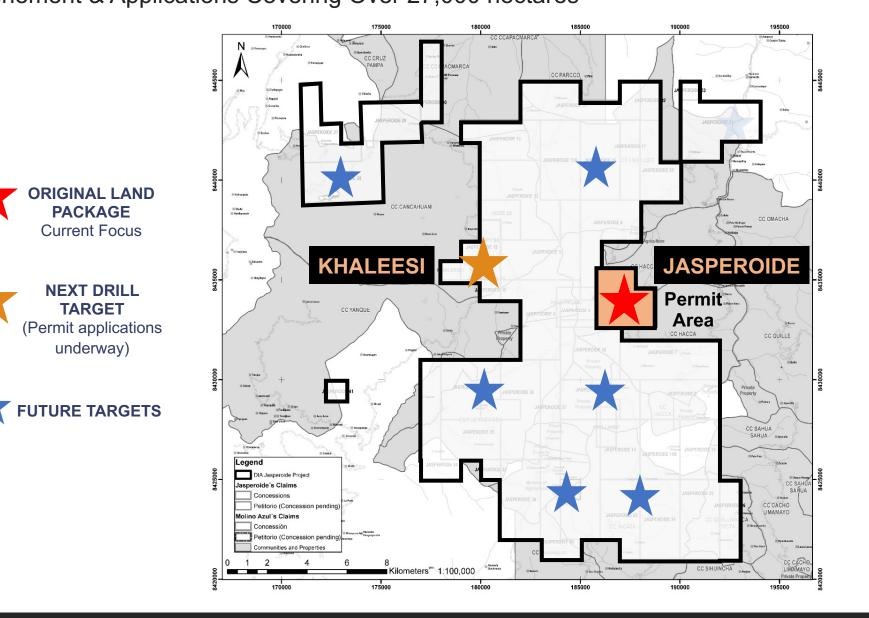
Located <50km of three major copper-gold deposits



#### Recently increased land position by 377% to 27,200 hectares

(:3

#### **DISTRICT SCALE PORPHYRY/SKARN POTENTIAL** Tenement & Applications Covering Over 27,000 hectares

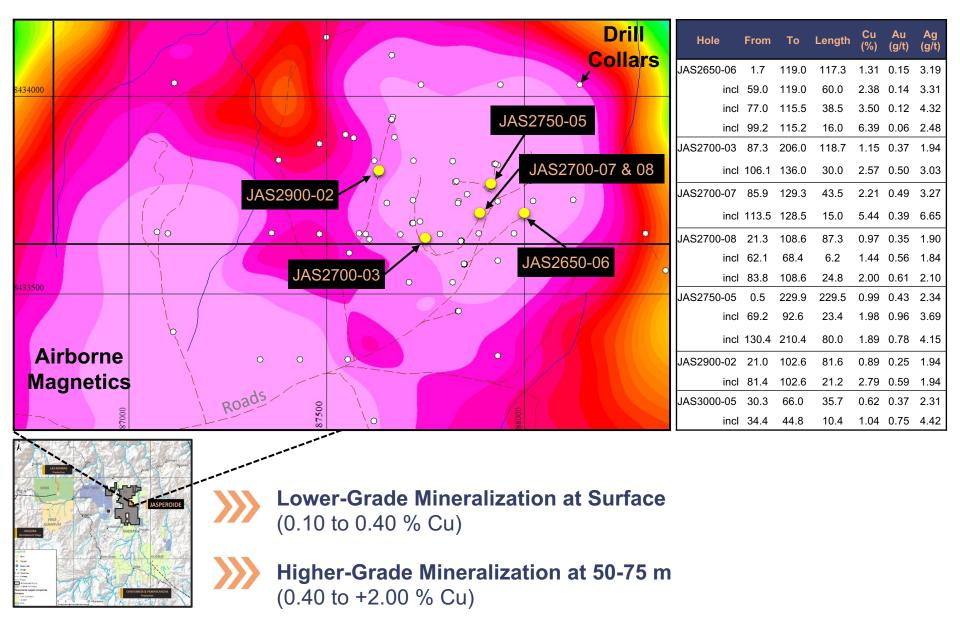


3

METALS

#### NEAR SURFACE HIGH-GRADE COPPER WITH GOLD

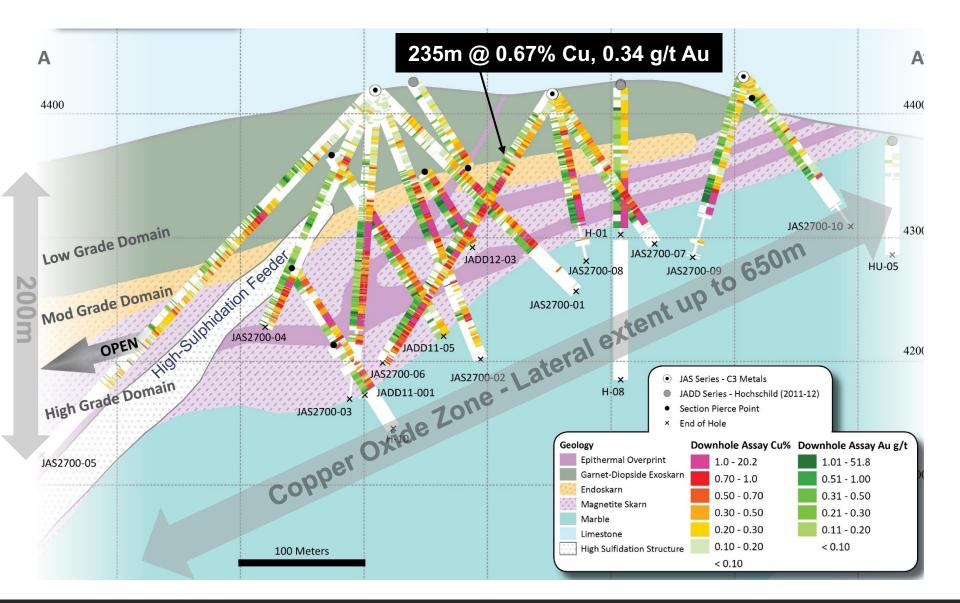




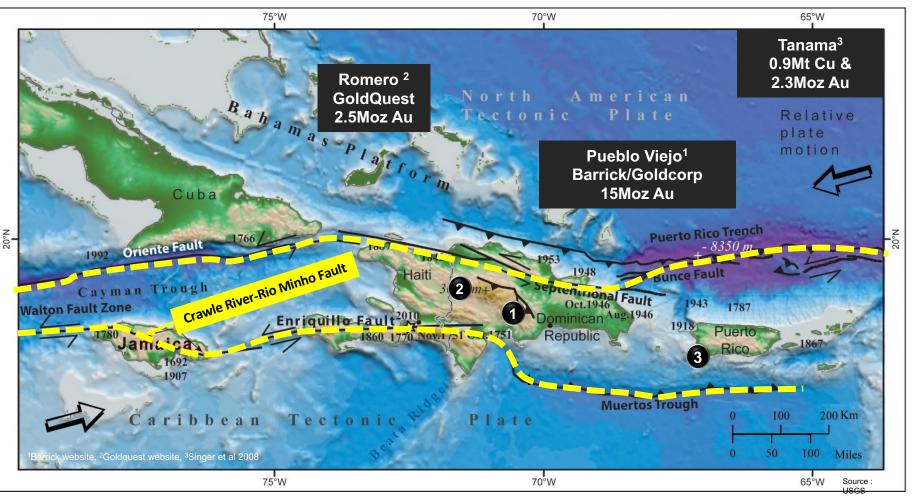
:3

#### **MONTAÑA DE COBRE Cu-Au OXIDE SKARN** +650m Lateral Continuity, 75m to 250m Thickness Range






## **New & Emerging Porphyry & Epithermal District**



**Crawle River-Rio Minho Fault Porphyry & Epithermal District** 

**Highly Underexplored** 

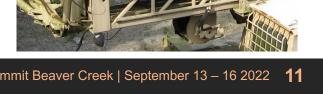
## >>> This is the C3 Metals opportunity!



#### Precious Metals Summit Beaver Creek | September 13 – 16 2022 11

#### **Historical Mining** (1600s and 1800s) Spanish and British, Charing Cross and Stamford Hill Copper-Gold Mines

- **Bauxite Industry** (1952)
  - Export of bauxite ore for 70 years
- Mining Contributes Over 50% of Jamaica's economic growth
  - 2.2% of GDP, employs over 6,000 workers
- **Exploration Licenses** granted by Mines and Geology Division
  - Exclusive Prospecting License (EPL)
  - Special Exclusive Prospecting Licenses (SEPL)
- **Mining Licenses** (ML) granted for up to 25 years
- Special Mining License (SML) +25 years
- **Ease of Permitting** 
  - Government support, streamlined process, have averaged 2-3 months for drill permits
- **Royalties** 
  - calculated as a percentage of the sum of the value of the minerals sold less allowable mining costs
- **Corporate Income Tax of 25%**





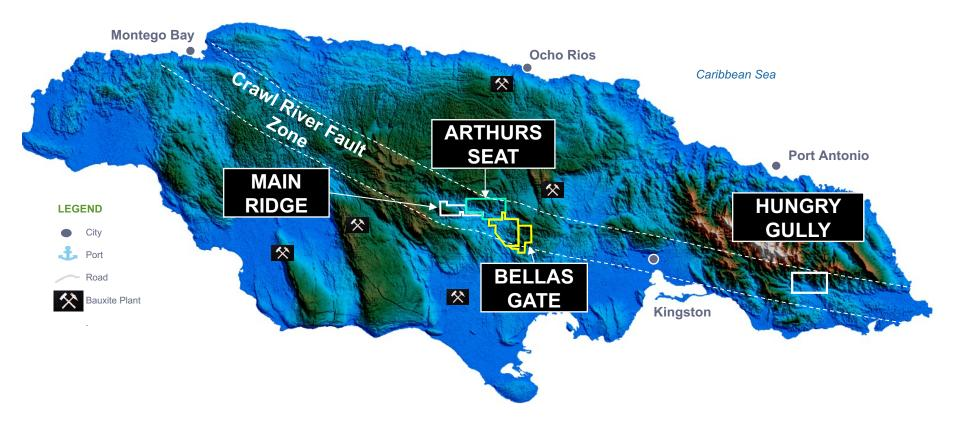
# **JAMAICA MINING & EXPLORATION** Mining Law In Place For Over 75 Years

#### Mining Law Chapter 253, Law 41 of 1947



#### JAMAICA PROPERTY POSITION WITHIN AN Emerging Porphyry & Epithermal District

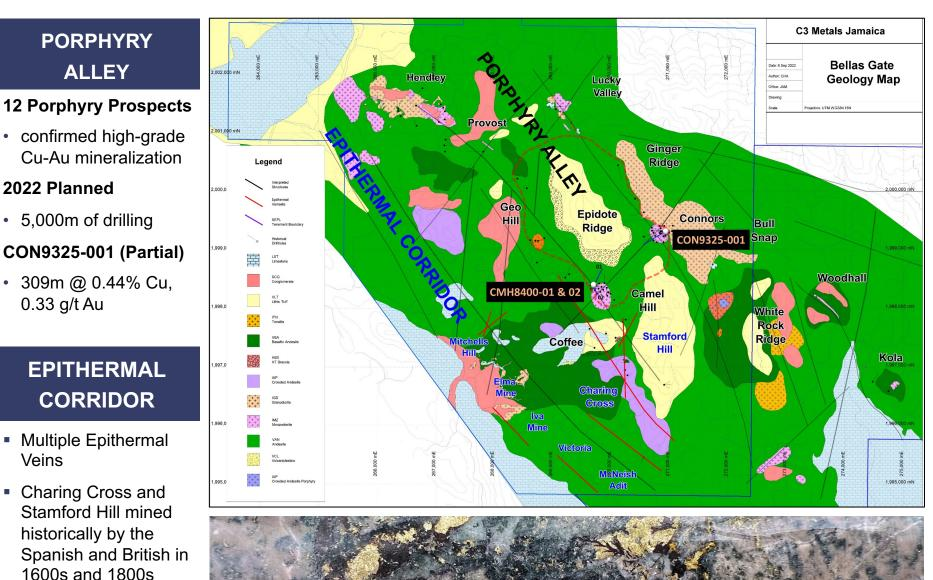




#### >>> The CRF District is host to many prospects never drill tested

# **BELLAS GATE EXPLORATION PROJECT**

Tier 1 Porphyry & Epithermal Targets

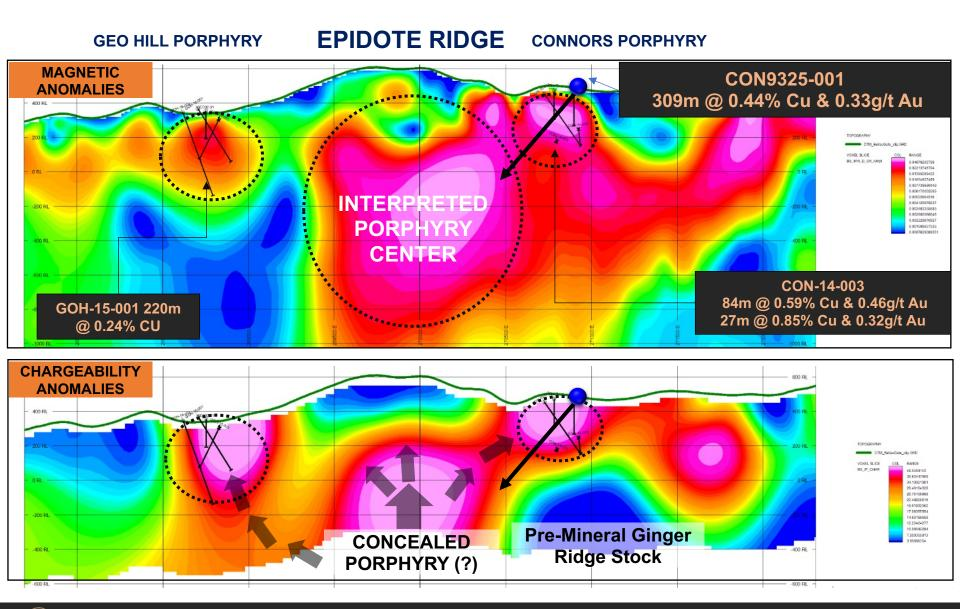


í :Ż



## **COINCIDENT CHARGEABILITY + MAGNETICS**

Potential Concealed Porphyry System



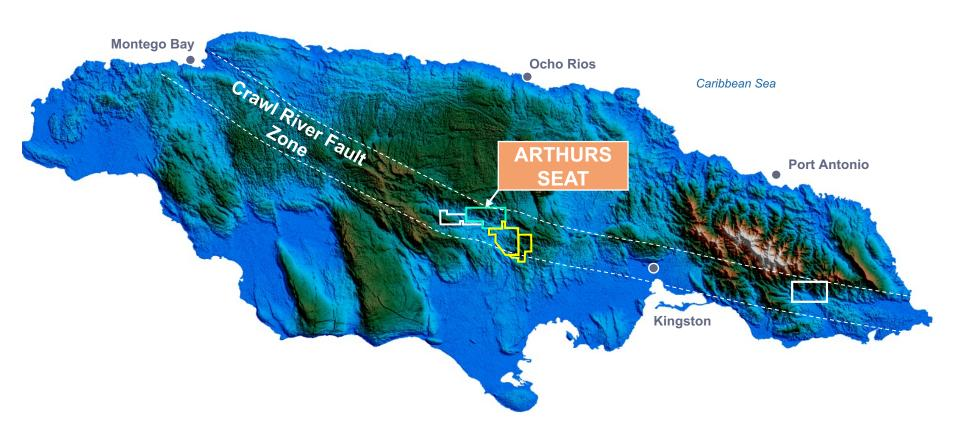
í :Ż

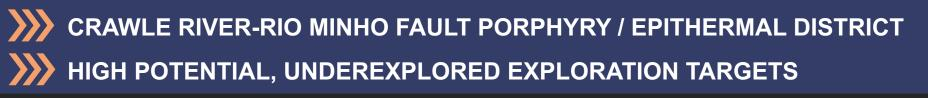


# ARTHURS SEAT EPITHERMAL VEIN SYSTEM



No Modern-Day Exploration Since 1963






(3 TSX.V: CCCM | C3METALS.COM

Precious Metals Summit Beaver Creek | September 13 – 16 2022 15

### **ARTHURS SEAT – MAIDEN GOLD-COPPER DISCOVERY**



>>>> Zero exploration in 60 years

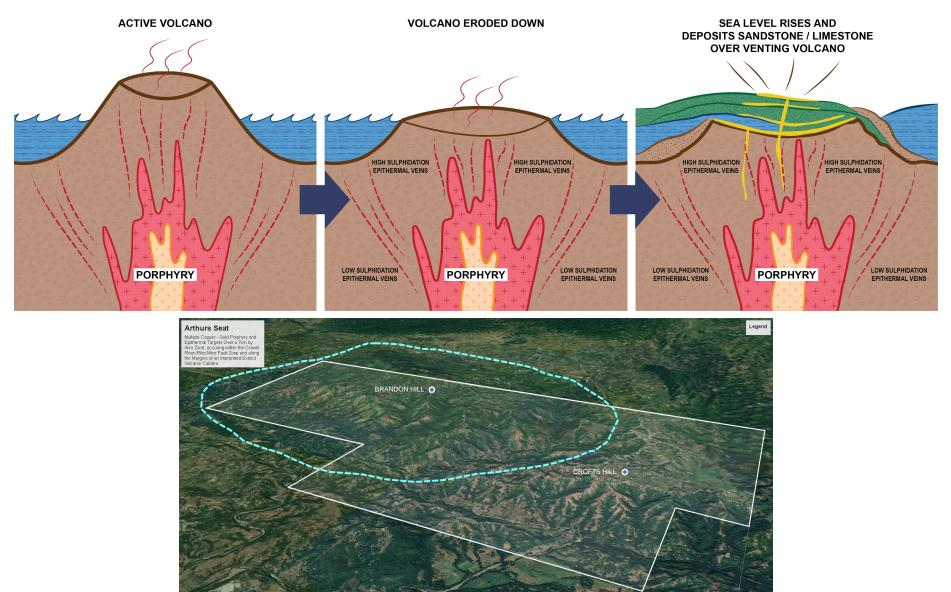



#### 2km outcropping epithermal veins



### **Arthurs Seat Epithermal Vein Swarm**

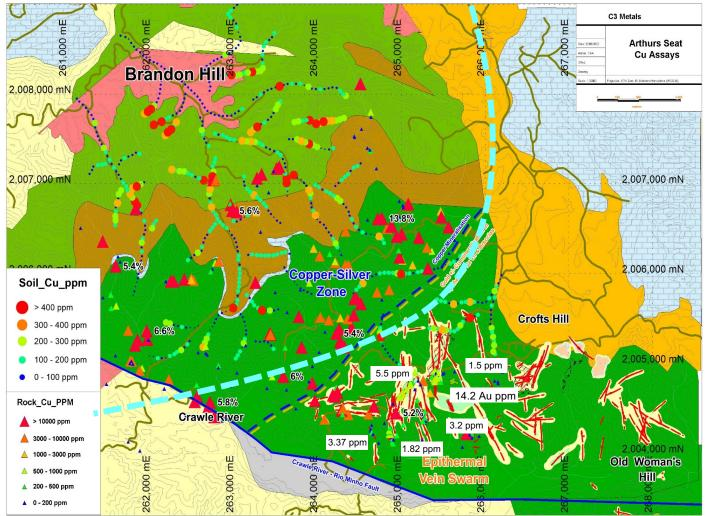








#### **Arthurs Seat Epithermal Vein Swarm Discovery**





5.5g/t gold



14.2g/t gold



5.2% copper & 0.81g/t gold

#### Discovered 7.0km by 4.0km zone

#### The CRF District is host to many prospects never drill tested

(:3

#### OUR FOCUS The Next 6 Months



#### **PERU** KNOWN WORLD CLASS COPPER/GOLD DISTRICT

## JAMAICA

WE ARE INTRODUCING THE WORLD TO A NEW COPPER/GOLD DISTRICT



Evaluate remaining assays from Jasperoide Phase 2 program

- Advance exploration permits on newly acquired mineral concessions
- **>>>**
- Conduct sighter metallurgical leach and flotation test work





Drill Arthurs Seat – a maiden discovery that has never been drilled!



Advance drill permits at Arthurs Seat to test over 2km of outcropping epithermal veins, up to 14.2g/t Au and 5.2% Cu at surface

# C3 Metals C3 Metals The Right People

# The Right Properties

# Poised for Discovery







#### CONTACTS

DAN SYMONS President & CEO Tel: (416) 716-6466 dsymons@c3metals.com

#### **CORPORATE OFFICE** 161 Bay St., 27<sup>th</sup> Floor

Toronto, Ontario M5J 2S1

Tel: +1 (647) 953 5924 Toll Free: +1 (888) 416 6560 info@c3metals.com



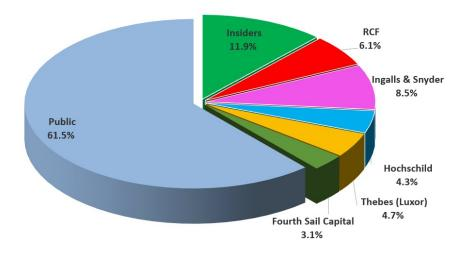
#### **APPENDIX**



# CAPITAL STRUCTURE, SHAREHOLDER REGISTRY & BALANCE SHEET



#### SHAREHOLDER INFORMATION



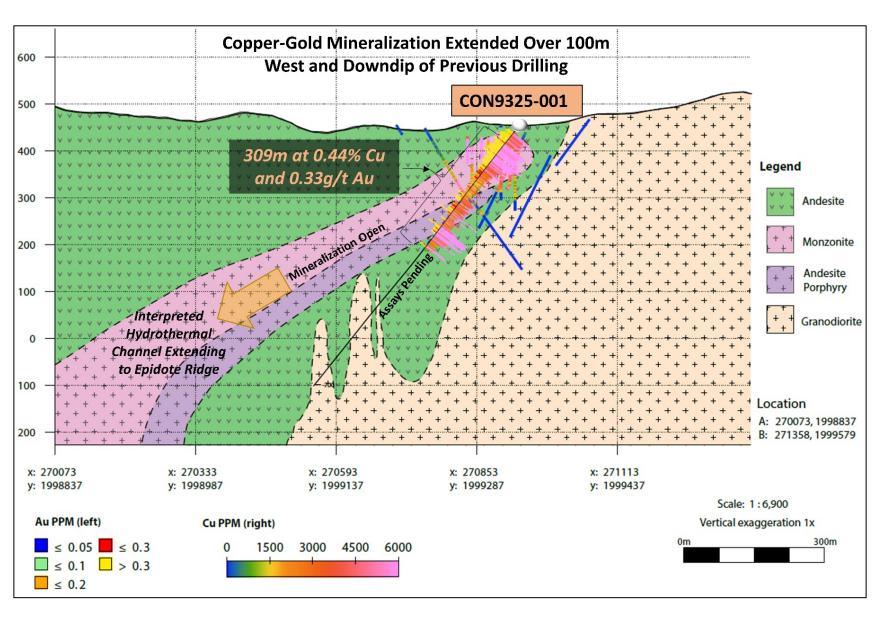
#### **CORPORATE INFORMATION**

Shares Outstanding	589.5M
Warrants (avg \$0.19)	6.0M
Options (avg \$0.10)	51.7M
RSUs and DSUs	2.8M
Share Price <sup>1</sup>	C\$0.05
Market Cap (Undiluted) <sup>1</sup>	C\$29.5M
Cash on Hand <sup>2</sup>	C\$6.8M

<sup>1</sup> At Sept. 29, 2022 <sup>2</sup> At Aug. 31, 2022



#### **Bellas Gate Cross Section**



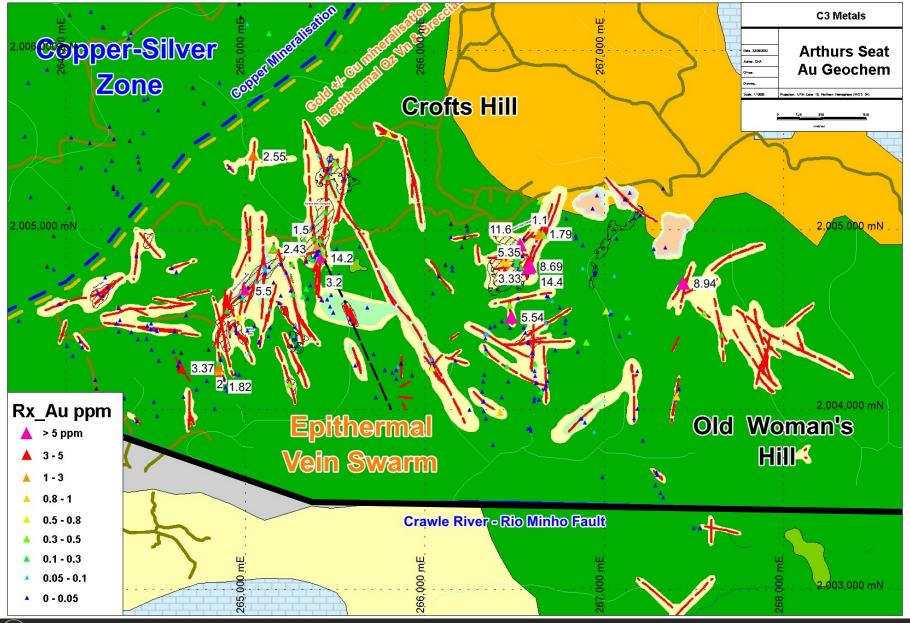
:3

#### Precious Metals Summit Beaver Creek | September 13 – 16 2022

METALS

# 

#### **ARTHURS SEAT EPITHERMAL VEIN SYSTEM**



Precious Metals Summit Beaver Creek | September 13 – 16 2022 25

#### **ARTHURS SEAT EPITHERMAL VEIN PHOTOS**



3 METALS